Fig. 1 – Parallel Shaft

Horizontal – Double Reduction

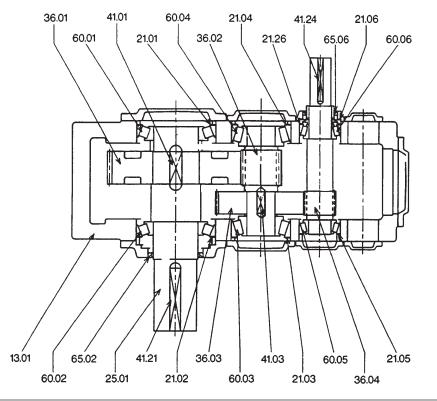
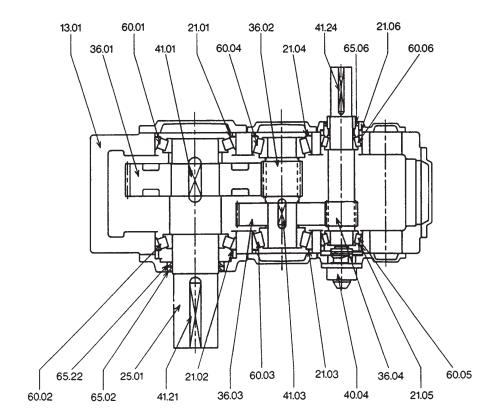
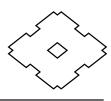


Fig. 2 – Parallel Shaft Vertical – Double Reduction



Ref. No.	Part Name
13.01	Housing
21.01	Shim
21.02	Shim
21.03	Shim
21.04	Shim
21.05	Shim
21.06	Shim
21.26	Shim
25.01	Low Speed Shaft
36.01	Helical Gear
36.02	Helical Pinion Shaft
36.03	Helical Gear
36.04	Helical Pinion Shaft
40.04	Oil Pump
41.01	Key
41.03	Key
41.21	Key
41.24	Key
60.01	Bearing
60.02	Bearing
60.03	Bearing
60.04	Bearing
60.05	Bearing
60.06	Bearing
65.02	Oil Seal
65.06	Oil Seal
65.22	Oil Seal



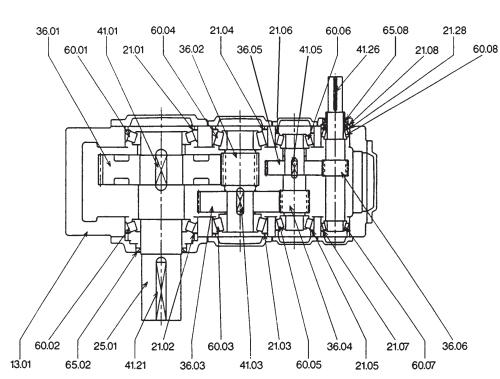
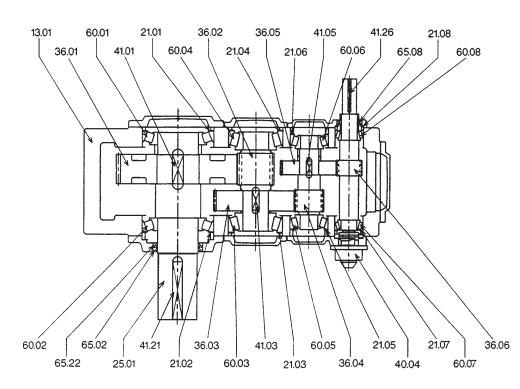
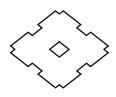


Fig. 3 – Parallel Shaft Horizontal – Triple Reduction

Fig. 4 – Parallel Shaft Vertical – Triple Reduction



Ref. No.	Part Name
13.01	Housing
21.01	Shim
21.02	Shim
21.03	Shim
21.04	Shim
21.05	Shim
21.06	Shim
21.07	Shim
21.08	Shim
21.28	Shim
25.01	Low Speed Shaft
36.01	Helical Gear
36.02	Helical Pinion Shaft
36.03	Helical Gear
36.04	Helical Pinion Shaft
36.05	Helical Gear
36.06	Helical Pinion Shaft
40.04	Oil Pump
41.01	Кеу
41.03	Key
41.05	Кеу
41.21	Кеу
41.26	Key
60.01	Bearing
60.02	Bearing
60.03	Bearing
60.04	Bearing
60.05	Bearing
60.06	Bearing
60.07	Bearing
60.08	Bearing
65.02	Oil Seal
65.08	Oil Seal
65.22	Oil Seal



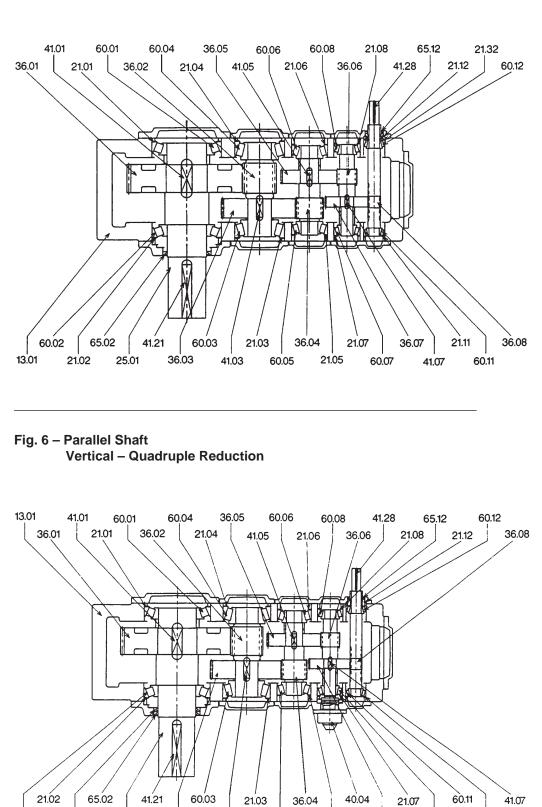


Fig. 5 – Parallel Shaft Horizontal – Quadruple Reduction

60.02

65.22

25.01

36.03

41.03

60.05

21.05

36.07

60.07

21.11

Ref. No.	Part Name
13.01	Housing
21.01	Shim
21.02	Shim
21.03	Shim
21.04	Shim
21.05	Shim
21.06	Shim
21.07	Shim
21.08	Shim
21.11	Shim
21.12	Shim
21.32	Shim
25.01	Low Speed Shaft
36.01	Helical Gear
36.02	Helical Pinion Shaft
36.03	Helical Gear
36.04	Helical Pinion Shaft
36.05	Helical Gear
36.06	Helical Pinion Shaft
36.07	Helical Gear
36.08	Helical Pinion Shaft
40.04	Oil Pump
41.01	Кеу
41.03	Кеу
41.05	Кеу
41.07	Key
41.21	Кеу
41.28	Key
60.01	Bearing
60.02	Bearing
60.03	Bearing
60.04	Bearing
60.05	Bearing
60.06	Bearing
60.07	Bearing
60.08	Bearing
60.11	Bearing
60.12	Bearing
65.02	Oil Seal
65.12	Oil Seal
65.22	Oil Seal
·!	

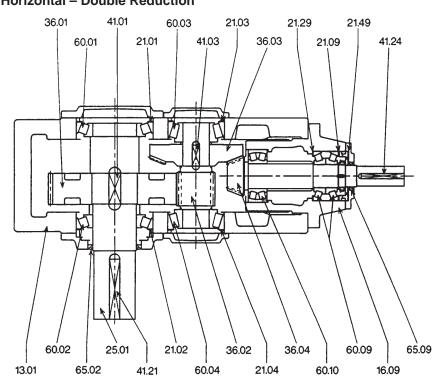
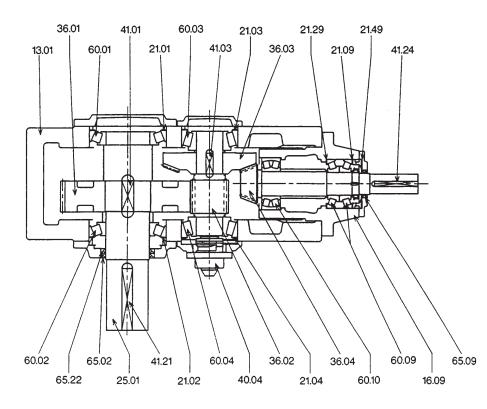
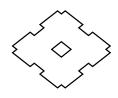


Fig. 7 – Right Angle Shaft Horizontal – Double Reduction

Fig. 8 – Right Angle Shaft Vertical – Double Reduction

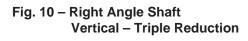


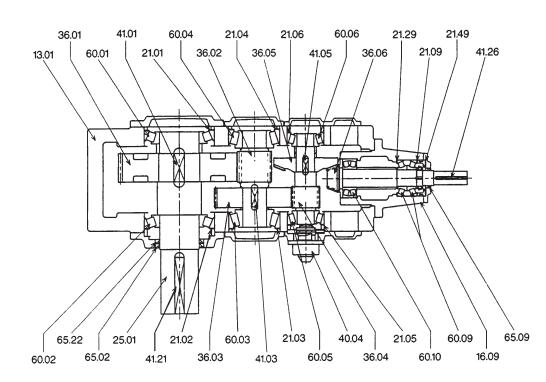
Ref. No.	Part Name
13.01	Housing
16.09	Bearing Housing
21.01	Shim
21.02	Shim
21.03	Shim
21.04	Shim
21.09	Shim
21.29	Shim
21.49	Shim
25.01	Low Speed Shaft
36.01	Helical Gear
36.02	Helical Pinion Shaft
36.03	Bevel Gear
36.04	Bevel Pinion Shaft
40.04	Oil Pump
41.01	Key
41.03	Кеу
41.21	Key
41.24	Key
60.01	Bearing
60.02	Bearing
60.03	Bearing
60.04	Bearing
60.09	Bearing
60.10	Bearing
65.02	Oil Seal
65.09	Oil Seal
65.22	Oil Seal



36.01 41.01 60.04 21.04 21.06 60.06 21.49 21.29 41.26 36.02 36.05 41.05 36.06 21.09 60.01 21.01 Π 21.05 60.09 65.09 65.02 36.03 41.03 60.05 13.01 41.21 21.03 36.04 60.10 25.01 16.09 60.02 21.02 60.03

Fig. 9 – Right Angle Shaft Horizontal – Triple Reduction





Ref. No.	Part Name
13.01	Housing
16.09	Bearing Housing
21.01	Shim
21.02	Shim
21.03	Shim
21.04	Shim
21.05	Shim
21.06	Shim
21.09	Shim
21.29	Shim
21.49	Shim
25.01	Low Speed Shaft
36.01	Helical Gear
36.02	Helical Pinion Shaft
36.03	Helical Gear
36.04	Helical Pinion Shaft
36.05	Bevel Gear
36.06	Bevel Pinion Shaft
40.04	Oil Pump
41.01	Key
41.03	Key
41.05	Key
41.21	Key
41.26	Key
60.01	Bearing
60.02	Bearing
60.03	Bearing
60.04	Bearing
60.05	Bearing
60.06	Bearing
60.09	Bearing
60.10	Bearing
65.02	Oil Seal
65.09	Oil Seal
65.22	Oil Seal

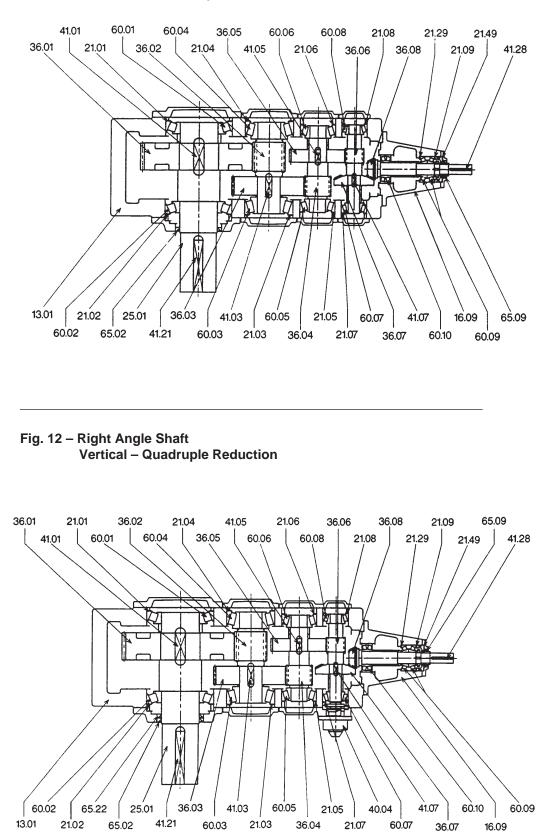


Fig. 11 – Right Angle Shaft Horizontal – Quadruple Reduction

