# **Cement Industry**



## **Sumitomo** Drive Technologies



For 50 years, Sumitomo Machinery Corporation of America has been supplying some of the most durable, reliable and efficient power transmission drives to help cement plants throughout the Americas maximize plant uptime and improve process efficiencies.

It's no secret that the cement industry places heavy demands on power transmission drives. Dust, high shock loads, and tough operating conditions all take a toll on the equipment that keeps your operation thriving.

Your power transmission drives must be durable, reliable and efficient. This isn't an option; this must be the standard. Sumitomo Machinery Corporation of America understands the challenges you face, which is why the solutions we offer are designed to withstand the harshest conditions while delivering the highest level of performance. Distinguished for their robust design, easy installation and low maintenance, our drives minimize your costs while maximizing plant uptime. Small wonder that so many industry leaders rely on Sumitomo Machinery Corporation of America to meet their power transmission requirements.

## **Sumitomo Americas**


Sumitomo Machinery Corporation of America (SMA) is a subsidiary of Sumitomo Heavy Industries (SHI), a global leader in power transmission knowledge and innovation. With installations worldwide, SMA develops products that are the preferred choice of some of the largest companies in the cement industry.



Paramax conveyor drive



Vertical mill drive



### **Torque Ranges**

Sumitomo offers a comprehensive lineup of premier power transmission products to keep customers' operations performing at their best. This includes the broadest range of the most reliable and highest quality speed reducers, gearmotors and large industrial gearboxes available in the industry.

Torque (lbs•in)		8.85	88.5	885 I	8,850	88,507	885,075	8,850,746
Inline	Cyclo® 6000		55 - 603,000 lb•in <i>(6.2 - 68,130 N•m)</i>					
Right Angle	Hyponic <sup>®</sup>		44 - 13,100 lb•in <i>(5 - 1,480 N•m)</i>					
	Cyclo® BBB 5 Series				- 45,450 lb•in - <i>5,140 N•m)</i>			
	Cyclo® BBB 4 Series				,088 - 159,983 lb•ir (123 - 17,400 N•m)	ו		
Offset Parallel	Cyclo® HBB				80 - 75,800 lb•in 22 - 8,564 N•m )			
	Helical Shaft Mount				3,900 - 388,884 (440 - 43,938 N			
Large Industrial	Paramax® 9000					23,012 - 4,885,61 (2,600 - 552,000		
	Hansen P4 Single-Stage					40,000 - 1,504,00   4,519 - 170,000 N		
	Hansen P4 Multi-Stage						9,735,825 lb•in 1,100,000 N•m)	
	Hansen P4 Vertical						0 - 9,700,000 lb•in 3 - <i>1,095,000 N•m)</i>	
	Hansen P4 UniMiner					122,000 - 88 (13,784 - 10		
	Seisa				DP	Mill Drives: 7,80	5,000 lb•in <i>(4,600 - 736</i> 06,362 - 42,625,212 lb 1 - 4,816,000 N•m)	
Torque (N•m)		1	10	100	1,000	10,000	100,000	1,000,000



#### Product Configurator: www.sumitomodrive.com/Configurator

Sumitomo Drive Technologies' online product Configurator streamlines the selection process, enabling you to build **our power transmission products for your specific application.** 

Configure your Sumitomo Drive Technologies products today at www.sumitomodrive.com/Configurator



## **Product Support**

## Helping you maximize the life of your gearboxes

Sumitomo's Product Support offers scheduled repair services as a one-stop-shop for all your related gearbox needs. For emergency repairs, we offer a 24 to 72-hour turnaround

Sumitomo's Product Support has the experience required to explore a wide range of approaches, tools and techniques to uncover the causes of most challenging problems.

Most of the services offered at our shops can be replicated at customer sites. As part of this offer, customized training can be delivered at your site to help reduce costs and increase productivity.

Sumitomo products are built to last. Our drives are known among industry leaders as some of the finest and longest-lasting products available. Nevertheless, we include a standard warranty with all of our products at no extra cost.










## **Sumitomo** Drive Technologies

# We can help you save record amounts of energy without compromise

We understand that your profitability depends on maintaining efficient operations. We can help.

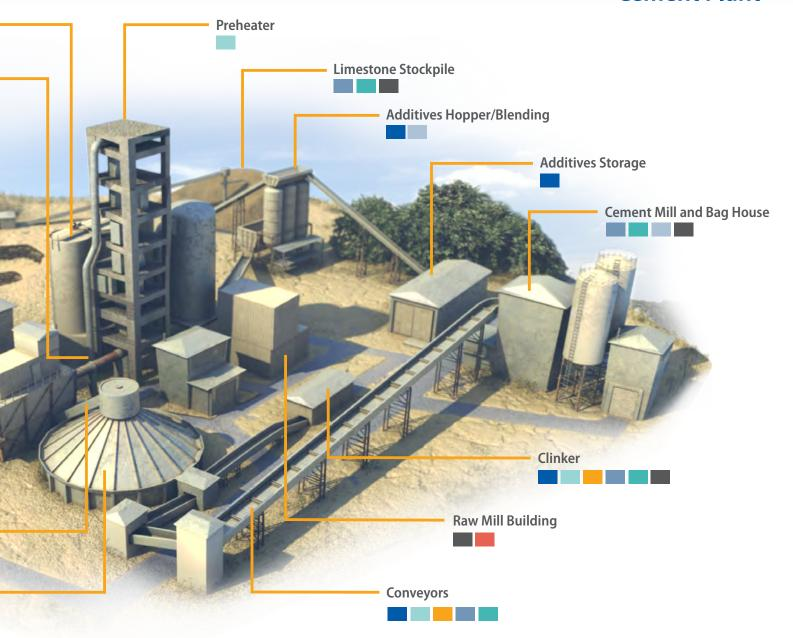
Sumitomo's products are recognized for their compact designs, light weight, and for providing the desired torque to meet the demands of 24/7 operations. Cement manufacturing requires high durability as abrasion, corrosion; high temperatures and intense pressures are constant challenge.

- The Paramax® product line offers the toughest and most reliable gear drives available in the market. It features double, triple and quadruple reduction gearboxes, global standardization and 26 frame sizes. An optional auxiliary inching drive is available to allow conveyors to run loaded at reduced operating speeds during inspection and maintenance.
- Available in 19 different sizes with two, three or four-gear stages, the Hansen P4 excels in low noise, low vibration and high torque gear geometry. The excellent construction of the Hansen P4, together with the commitment to apply state-of-the-art gear technology, leads to remarkable power and performance.
- Seisa products are recognized as the leaders in mill applications. This product line can be found in cement plants worldwide driving raw mills, clinkers, gypsums and other mill applications. It offers simple construction, high reliability and low installation cost.
- The Cyclo® 6000 is Sumitomo's gearless gearbox. Unlike conventional gears with teeth that grind, wear and break, this unique design results in high efficiency, quiet operation and shock load capacities of up to 500%.
- The Cyclo® BBB4 offers a unique combination of features that result in a highly reliable, efficient and durable gearbox. The all-steel internal construction, Cyclo® or planetary gear inputs, and the ductile iron housing provide unmatched ruggedness. The Cyclo® BBB4 is also available with hollow shaft or CEMA screw conveyor drive shaft options.
- Cyclo® HBB drives combine the advantages of the Cyclo® with helical gears to yield a high torque range in an offset parallel configuration. The Cyclo® HBB is also available with hollow shaft or CEMA screw conveyor drive shaft options.
- **HSM** reducers are available with hollow shaft or CEMA screw conveyor drive shaft options. It features keyless steel Taper-Grip® Bushing for easy mounting.





## **Cement Plant**















Hansen P4

Seisa Roller Mill

Seisa Ball Mill

## **Sumitomo** Drive Technologies



## **Applications**

### **Bucket Elevators**





### **Travel Drives**






## **Conveyor Drives**







**Metering Drives** 



**Bucket Wheel Drive** 



Sizing/Crushing





Kilns























Strength in One

### **Sumitomo Drive Technologies**

Sumitomo, Hansen and Seisa. Three companies, one global power transmission solutions provider. Sumitomo Drive Technologies has facilities strategically located throughout the world, providing comprehensive products and services in your region.



Sumitomo Machinery Corporation of America
www.sumitomodrive.com

For worldwide locations, please visit www.sumitomodrive.com/worldwide Contact your local representative at www.sumitomodrive.com/representative Tel: 1-800-SM-CYCLO (762-9256)